


# **BZ 897T**

## Minimum voltage Relay 24VDC B+Z Art.Nr. 654

(Available in level-1 or level-2)

## According to standard EN 50155

Electronic devices in rolling stock



Content:						Page			Page:
									_

1.	Application / Function	2
2.	Technical data	2/3/4
2.	Block diagram	4
4.	Measures	4

**B + Z Elektronik AG** CH-8108 Dällikon Tel: +41(0)44 8440355 www.bahnelektronik.ch



## **Application / function**

#### **Application**

Electronic voltage relay for use in DC environment usually for monitoring the battery voltage.

The device has three switching thresholds which are factory set.

This device is available with settings as variant -1 or -2.

#### **Function**

This minimum voltage relay detects three voltage thresholds that can be set in a defined range using the internal potentiometers. 2 changeover contacts are always activated at the upper switching threshold. The one contact changes at the mean threshold, the other contact switches at the lower threshold. From the factory, the values specified on the device are preset, but are otherwise adjustable on request.

#### **Technical data**

Type designation: BZ897T 24V

#### Standards

The product is manufactured in accordance with the following standards:

ISO 9001:2015

Electronic equipment used on rolling stock: EN50155

Electromagnetic compatibility: EN50121-3-2

Isolation: EN50124-1

Shock and vibration: EN50155/EN61373 Fire protection according to EN 45545

The standards applicable to this product are dependent on the version available at the time of development.

#### **Electrical data**

#### Operating voltage

Nominal input voltage: 24VDC (+25% -30%)
Current: ca. 35mA (both relays activated)

ca. 10mA (both relays not active)

#### Output contact load

Two independent potential-free change-over contacts: 6A / 250VAC



Created: 17.03.12

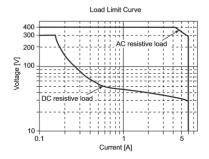
Modified:

Index:

File: BZ897T\_24V\_e\_kd.doc Seite: 2/5

BZ 897T Minimum voltage relay 24V

We reserve all rights to this document and the object described therein. Any reproduction, disclosure to third parties, or any other utilization of this document is prohibited without our express permission. © B+Z Elektronik AG



Load	type	Voltage	Current	Ambient temperature	No. of ops.	
Resistive load		250V AC	6 A	85°C 185°F	30,000	
Inductive load	AC 15	250V AC	3 A	25°C 77°F	20,000	
	DC 13	24V DC	2 A	25°C 77°F	6,000	

#### Internal electrical protection

Transzorbdiode protecting against voltage spikes Polarity protection diode

#### **Mechanical data**

#### Measure

Width x Height x Depth: 22,5 x 85 x 95mm

Maximum installation depth: with connection plug ca. 114mm Weight: ca. 100g (without connection plug)

#### Materials

Housing: Macrolon Front: **Plastic** PCB: Ероху

#### Mounting

Mounting: on DIN rail 35mm, EN 50022

#### Front connector

8-pin connector: WAGO (codable), grid 5.08mm

#### Counter connector

8-pin: WAGO, Grid 5.08mm. (included at delivery)



17.03.12 Created:

Modified:

Index:

Seite: 3/5 File: BZ897T\_24V\_e\_kd.doc

**BZ 897T** Minimum voltage relay 24V

We reserve all rights to this document and the object described therein. Any reproduction, disclosure to third parties, or any other utilization of this document is prohibited without our express permission. © B+Z Elektronik AG

Notes: 1. Switch contacts are all on N.O. side. 2. AC 15 and DC 13 comply with IEC-60947-5-1 testing conditions.

#### Labels

On case front: BZ 897T- (1 or 2) the number in parentheses explains the variant setting.

Side of housing: Connecting / wiring diagram

#### Other conditions

#### 2.3. Other conditions

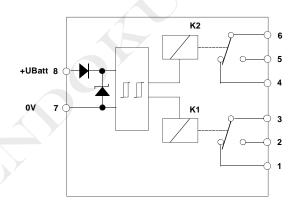
#### • Climatic conditions

Ambient temperature: -25°C bis +60°C up to 90% rF, at 30°C,

#### Disposal

According to local regulations

## **Connection / Wiring diagram**



### Function / switching levels:

(Factory settings)

Device BZ897T-1	K1 + K2 K1 K2	ON OFF OFF	(P1) (P2) (P3)	Adjusted at : Adjusted at: Adjusted at:	23.3 VDC 20.6 VDC 19 VDC	,
Device BZ897T-2	: K1 + K2 K1 K2	ON OFF OFF	(P1) (P2) (P3)	Adjusted at: Adjusted at: Adjusted at:	<b>21.5</b> VDC 20.6 VDC 19 VDC	



Created: 17.03.12

Modified:

Index:

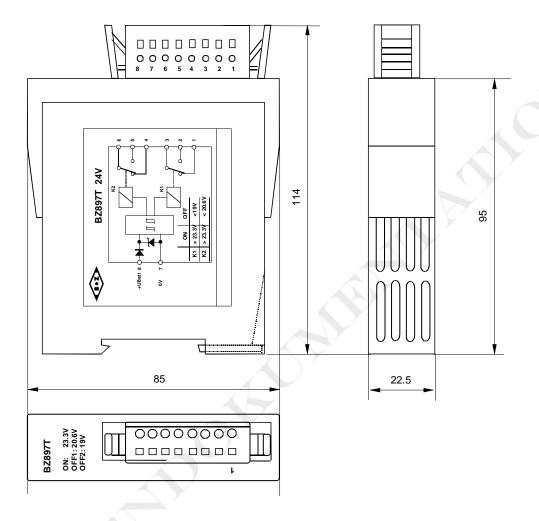
File: BZ897T\_24V\_e\_kd.doc

Seite: 4/5

BZ 897T Minimum voltage relay 24V

We reserve all rights to this document and the object described therein. Any reproduction, disclosure to third parties, or any other utilization of this document is prohibited without our express permission. © B+Z Elektronik AG

## Measures / mounting / enclosure





Created: 17.03.12 Modified:

Index:

Geprüft: Geprüft:

File: BZ897T\_24V\_e\_kd.doc Seite: 5/5

**BZ 897T** Minimum voltage relay 24V